

THE BOKEALS.

<u>HAVEAJOYFULTIME</u> <u>HAPPY HOLIDAYS!</u> Dear Parents,

Warm Greetings!!

Its Winter Break again!

Use Winter Vacation as an opportunity to spend quality time together. Let your child take the lead and use his/her imagination, creativity and knowledge to do the assigned task. The role of the parents is to be a facilitator and guide to steer the child in the right direction. Original work of students will receive greater recognition and appreciation.

Here are some tips to make this period a fruitful and happy period for them:

- 1. Encourage the child to wish 'Good Morning' and 'Good Night' to Every body.
- 2. Motivate the child to use polite words such as 'Please, ThankYou, Sorry, May I'.
- 4. Make sure the child brushes his/her teeth twice a day, morning and before going to bed at night.
- 5. Encourage thec hild to speak simple sentences beginning with the words I, my, he, she etc
- 6. Play with the child asking him/her to touch the objects starting with the letter you call out.
- 7. Help your child to create patterns like standing, sleeping, slanting and curved lines with the help of clay dough.
- 8. Give clay dough to make a ball, a circle, a triangle etc.
- 9. Use terms big/small and tall/short in daily routine like give me big potato or small plate, that tree is tall or short, etc.
- 10. Show them fruits we eat during Winter season such as Guavas, Apple, Groundnut etc.
- 11. Play the game "I can touch". Ask the child to touch his/her legs and say"I can touch my legs". Do the same with different body parts.
- 12. Encourage the child to keep the surroundings lean by throwing the waste in the dustbins and respecting Mother Earth.
- 13. Kindly help your ward to complete the given Winter holiday H.W.(All holiday H.W.Should be done in school notebooks or A4 Sheet).

CLASS - PLAY

WINTER VACATION HOLIDAY HOMEWORK SUBJECT- HINDI

समान वर्ण को मिलान करो

अ इ

आ

इ

ई आ

उ ई

ऊ

चित्र को चित्र से मिलाओ।

























सही अक्षर पर गोला लगाओ























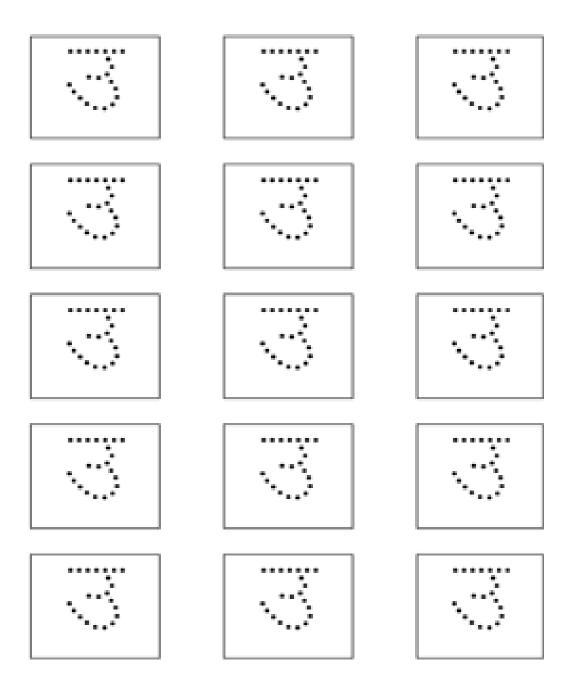




अ से अनार में रंग भरो



उ से उल्लू पर पेंसिल फिराओ

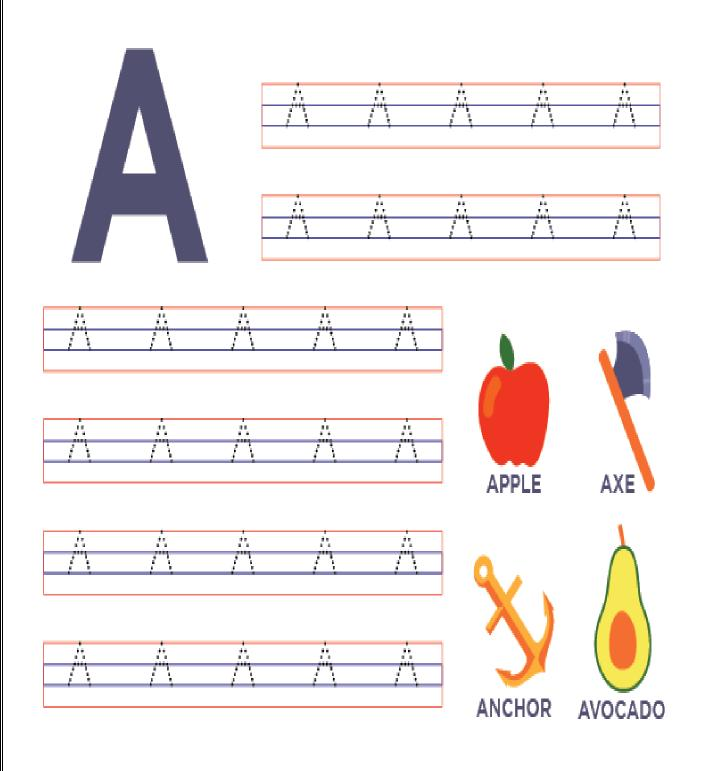


CLASS – PLAY

WINTER VACATION HOLIDAY HOMEWORK


SUBJECT- ENGLISH

Q.1 TRACE THE LETTER "A"



<u>/</u>	 				
<u> </u>					
					
	 	 	 	 	

Q.3 CIRCLE THE LETTER "K"




is for koala



(k) (k) (k) (k) (k) (k) (k) (k) (k)	(k)
$\begin{array}{cccccccccccccccccccccccccccccccccccc$	\bigcirc
	g
$\begin{array}{cccccccccccccccccccccccccccccccccccc$	(6

Q.4 COLOUR THE LETTER "I"



ICE CREAM

Q.5 MATCH THE SAME LETTER G G

J M

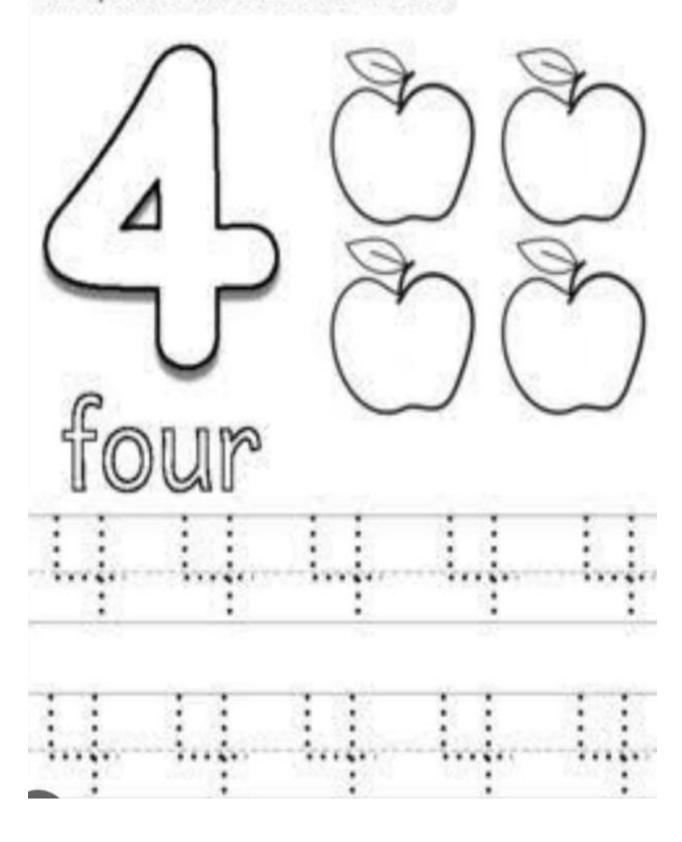
P | R

Υ

CLASS - L.K.G


WINTER VACATION HOLIDAY HOMEWORK SUBJECT- MATHS

Color, count and trace the number.




	Match the numbers
1	3
2	9
3	5
4	4
5	10
6	8
7	2
8	6
9	1
10	7

Trace Sleeping Lines



TRACE THE SLANTING LINES.



CLASS -PLAY

WINTER VACATION HOLIDAY HOMEWORK SUBJECT- DRAWING

Q-1 Color the image below.