

THE BOKEALS.

<u>HAVEAJOYFULTIME</u> <u>HAPPY HOLIDAYS!</u> Dear Parents,

Warm Greetings!!

Its Winter Break again!

Use Winter Vacation as an opportunity to spend quality time together. Let your child take the lead and use his/her imagination, creativity and knowledge to do the assigned task. The role of the parents is to be a facilitator and guide to steer the child in the right direction. Original work of students will receive greater recognition and appreciation.

Here are some tips to make this period a fruitful and happy period for them:

- 1. Encourage the child to wish 'Good Morning' and 'Good Night' to Every body.
- 2. Motivate the child to use polite words such as 'Please, ThankYou, Sorry, May I'.
- 4. Make sure the child brushes his/her teeth twice a day, morning and before going to bed at night.
- 5. Encourage thec hild to speak simple sentences beginning with the words I, my, he, she etc
- 6. Play with the child asking him/her to touch the objects starting with the letter you call out.
- 7. Help your child to create patterns like standing, sleeping, slanting and curved lines with the help of clay dough.
- 8. Give clay dough to make a ball, a circle, a triangle etc.
- 9. Use terms big/small and tall/short in daily routine like give me big potato or small plate, that tree is tall or short, etc.
- 10. Show them fruits we eat during Winter season such as Guavas, Apple, Groundnut etc.
- 11. Play the game "I can touch". Ask the child to touch his/her legs and say"I can touch my legs". Do the same with different body parts.
- 12. Encourage the child to keep the surroundings lean by throwing the waste in the dustbins and respecting Mother Earth.
- 13. Kindly help your ward to complete the given Winter holiday H.W.(All holiday H.W.Should be done in school notebooks or A4 Sheet).

BACHPAN BRAIN PLAY SCHOOL

CLASS - L.K.G


WINTER VACATION HOLIDAY HOMEWORK

SUBJECT- ENGLISH


Q-1 WRITE A TO Z (2 TIMES) IN NOTEBOOK.

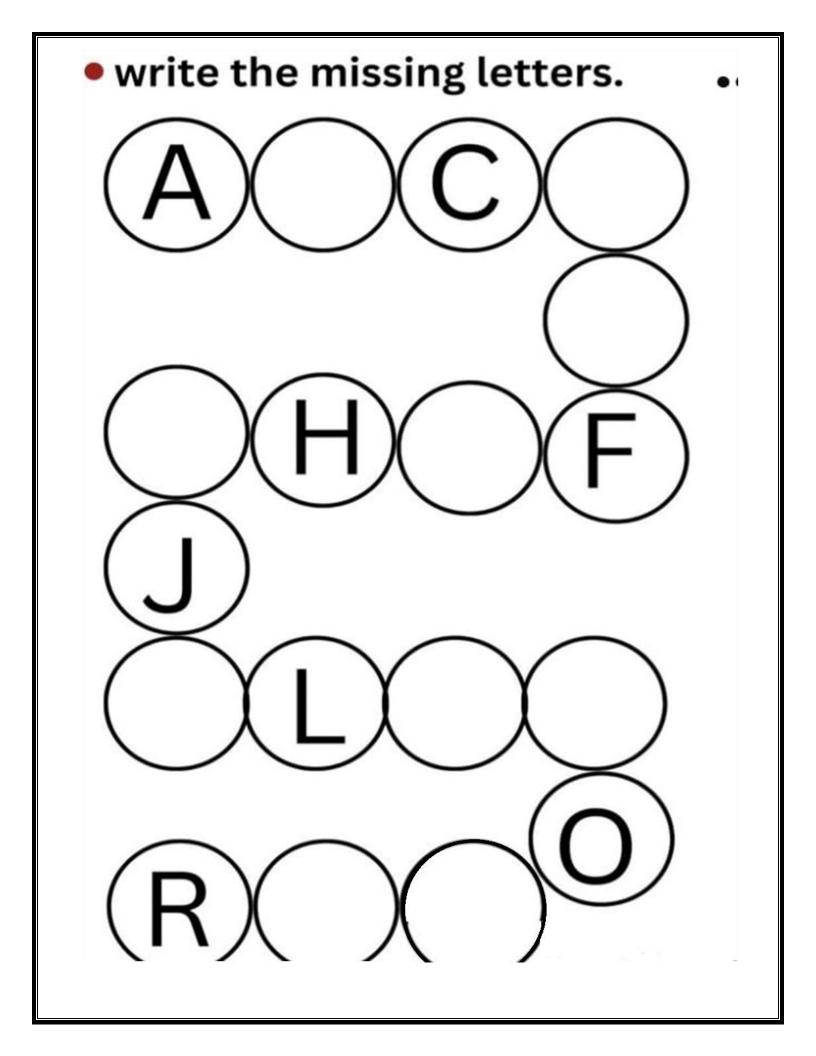
Q-2

* Circle the correct letter.



Write the First Letter of Pictures






SUBJECT- HINDI

Q-1 क से ज तक लिखो 2 TIMES IN NOTEBOOK

Q-2



चित्र देखकर पहला अक्षर लिखे और रंग भरो



अ	1	Ę	_	
उ				
y	_	ओ		 39

SUBJECT- MATHS


Q-1 WRITE 1 TO 50 2 TIMES IN NOTEBOOK

Q-2



Match the shapes and colour it.

Count the items and write in the box:



Happy Winter Break

BACHPAN BRAIN PLAY SCHOOL

CLASS – NURSERY
WINTER VACATION HOLIDAY HOMEWORK
SUBJECT- DRAWING

Q-1 Color the image below.

Happy Winter Break